

Education Abroad

2014-2015 Study Abroad Snapshot

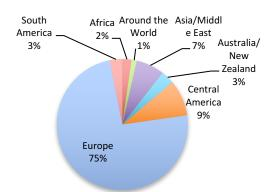
1,074

Total number of University of Alabama students who studied abroad for academic credit between Fall 2014 - Summer 2015. 1,128 including non-credit programs.

Top 5 Countries:

- 1. Spain
- 2. Italy
- 3. **England**
- Austria 4.
- 5. France

Students visited more than 52 countries

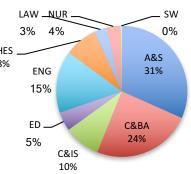


Study Abroad by Region

Study Abroad by Program Type

- 1. UA Faculty Led (57%)
- 2. Affiliate (24%)
- 3. Non-UA Affiliate (12%)
- 4. Exchange (3%)
- 5. UA Internship (3%)
- 6. Affiliate Internship (1%)
- 7. Direct Enroll (1%)

Student participation in more than 200 programs

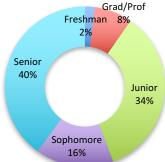


Top 10 Majors

(incl. 2nd major)

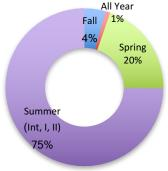
- 1. **Chemical Engineering**
- 2. International Studies
- 3. Accounting
- 4. Spanish
- 5. Biology
- 6. **Political Science**
- **Lower General Business**





Study Abroad by Class

Website: www.studyabroad.ua.edu



Study Abroad by Term

Interesting facts:

- 120+ different majors/academic programs were represented in 2014-2015.
- Study abroad students had a 3.8 average GPA.
- 800 students spent their summer studying abroad.
- 64% of those who studied abroad were women.
- 52% of those who studied abroad were Honors students.
- The UA in Spain: Language & **Culture** program is the largest faculty led program with 53 participants.
- 40% of study abroad students are Alabama residents.